

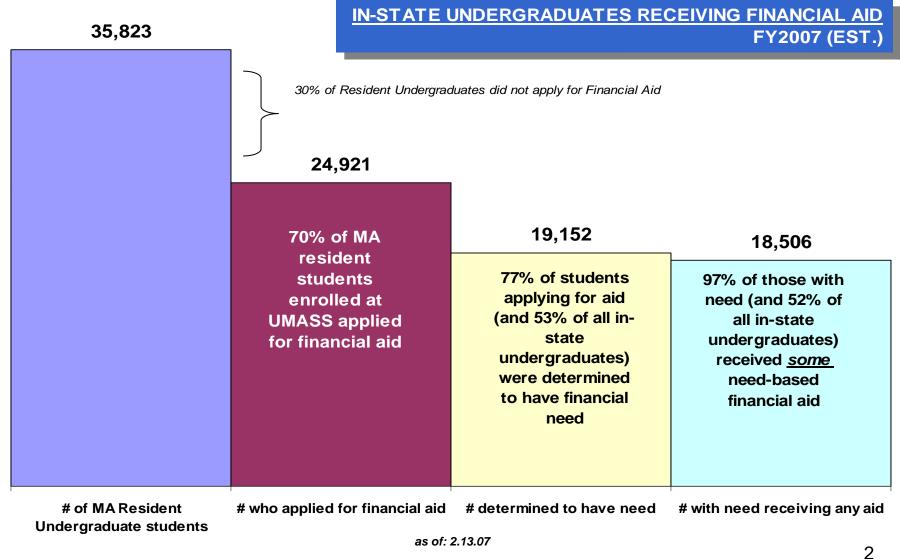
University of Massachusetts 2007 Financial Aid Update

Presentation

Committee on Administration and Finance
February 2007

T07-016

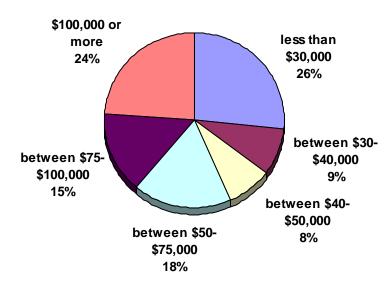
How many Massachusetts' resident Undergraduate students are determined to have financial need and how many receive financial aid?



Family Income of In-State Undergraduate Financial Aid Applicants

UMass Average FY2007 est.

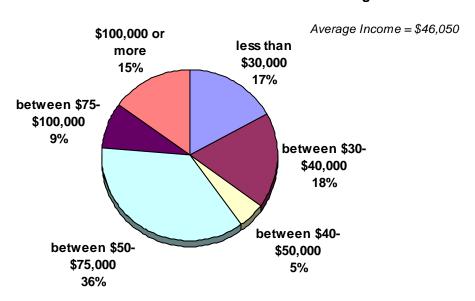
Average Income = \$64,220

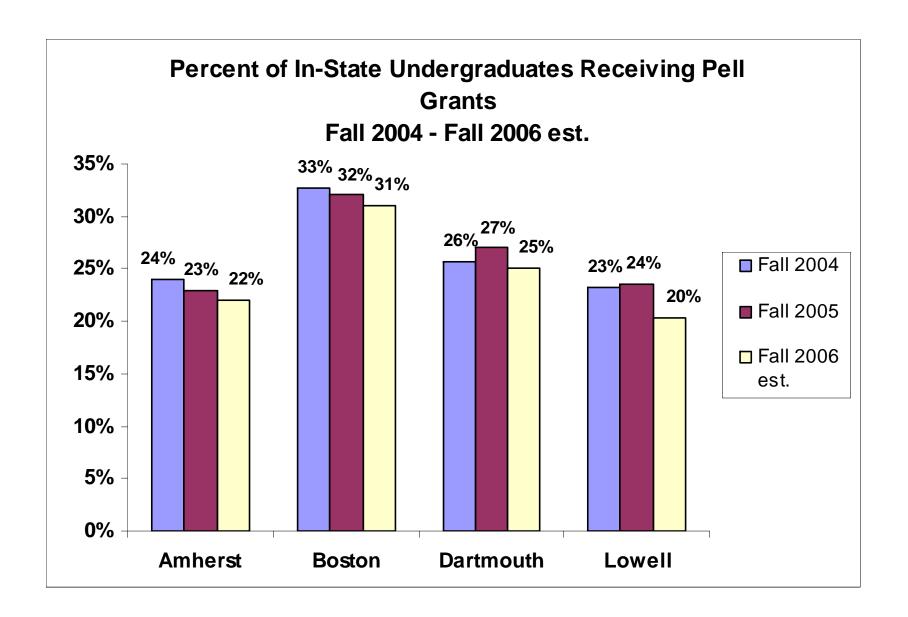


In-state Undergraduates	Avg. Family Income	Avg. Expected Family Contribution (EFC)
Amherst	\$56,817	\$7,699
Boston	\$33,519	\$4,106
Dartmouth	\$49,119	\$5,979
Lowell	\$46,641	\$5,043

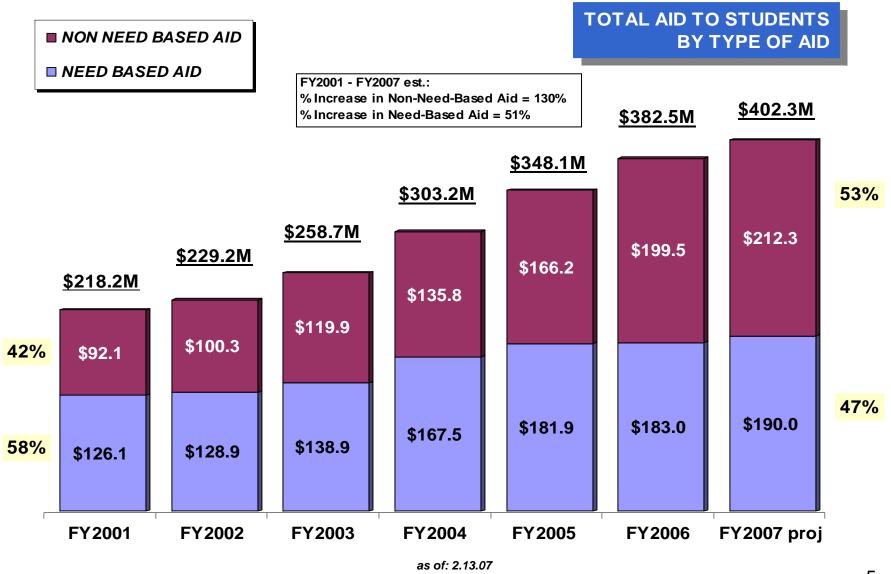
What is the family income profile of Massachusetts students applying for financial aid and those with financial need?

Family Income of In-State Undergraduates with Financial Need UMass Average FY2007 est.

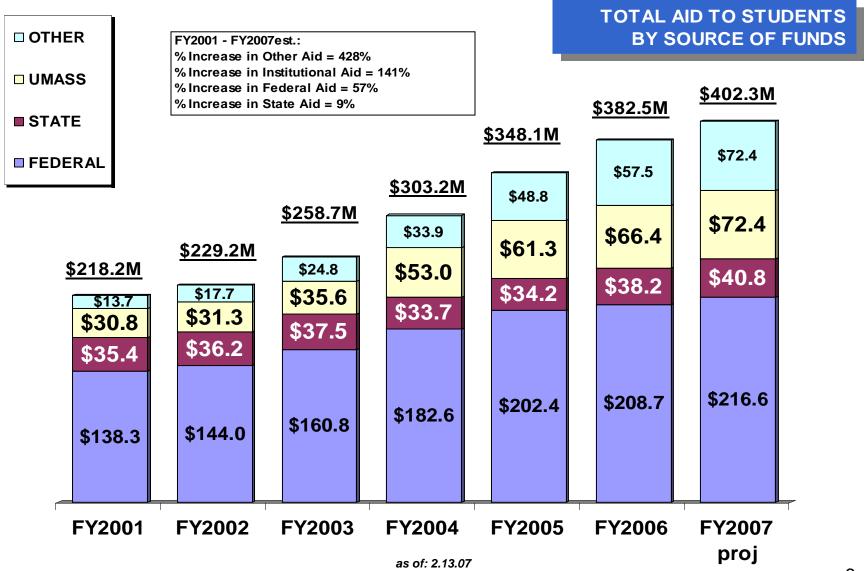




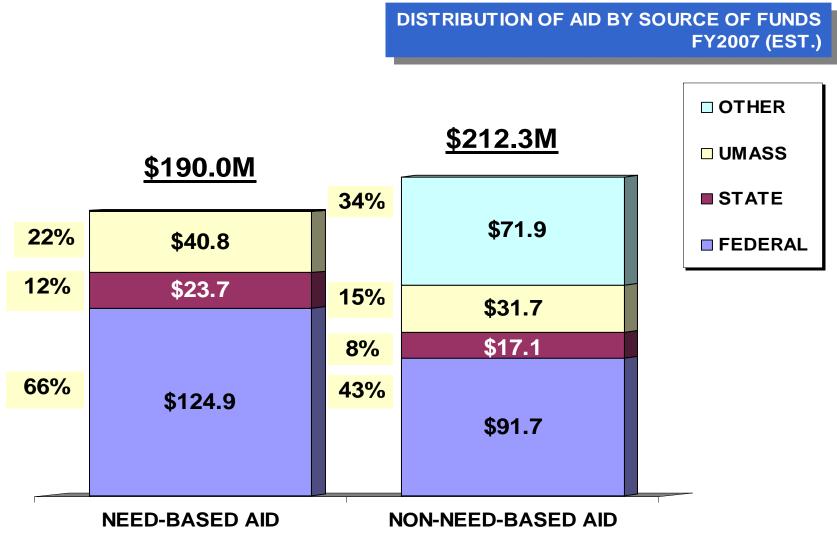
How much financial aid do UMASS students receive?



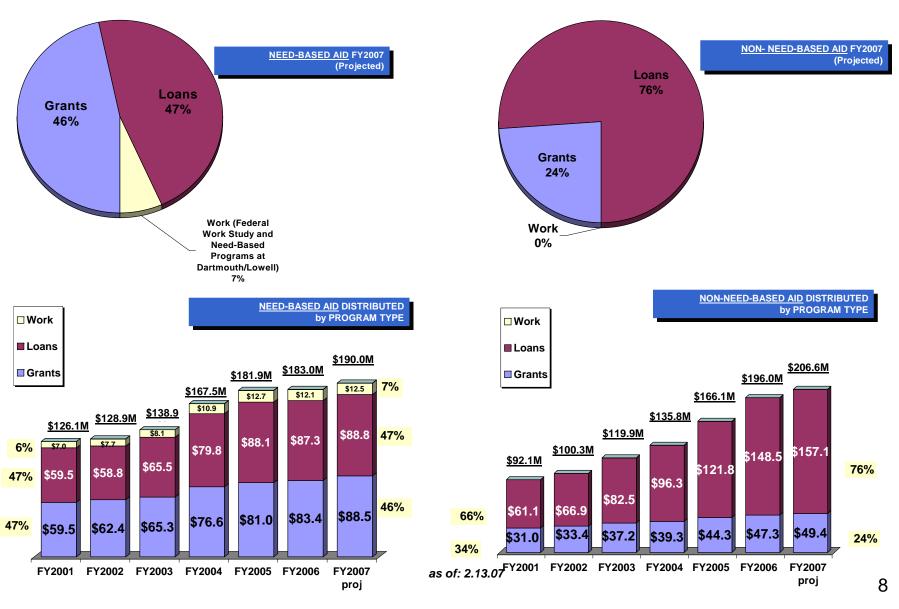
What are the sources of the financial aid dollars received by UMASS students?



What are the sources of the financial aid dollars received by UMASS students (Need vs. Non-Need-Based Aid)?

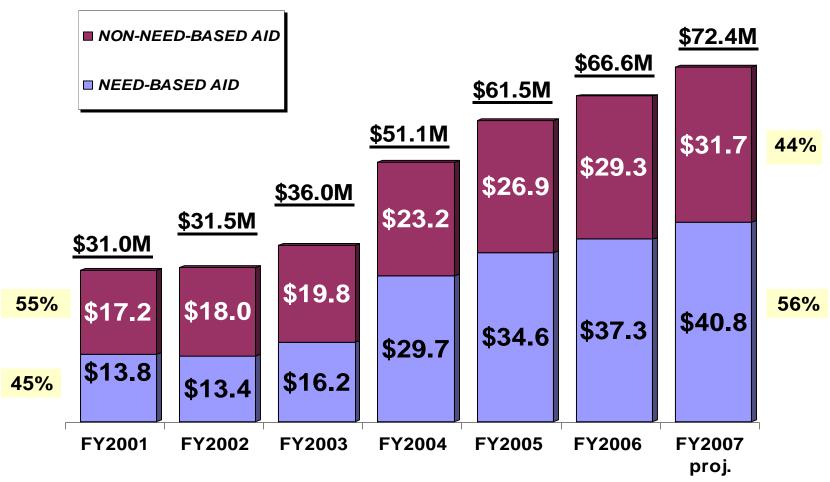


How much financial aid do UMASS students receive in the form of loans, grants, and work study?

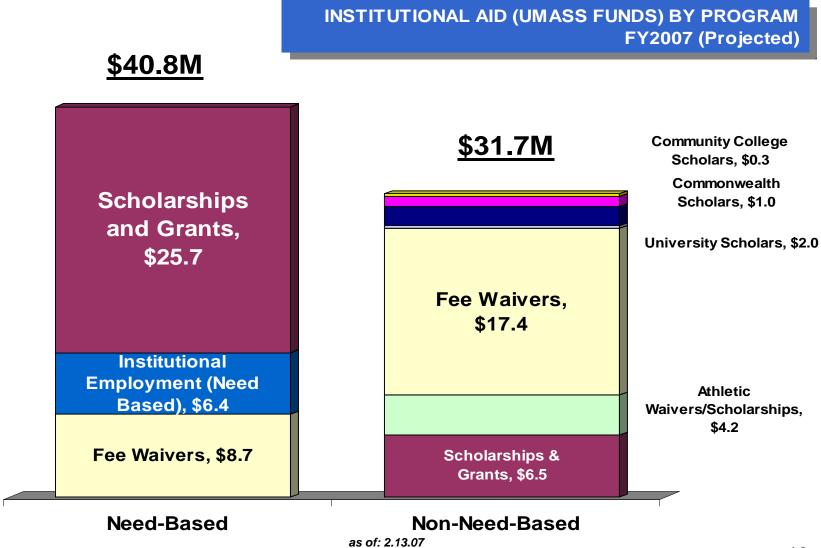


How much financial aid does UMASS provide to students from University funds?

INSTITUTIONAL AID (UMASS FUNDS) TO STUDENTS BY TYPE OF AID

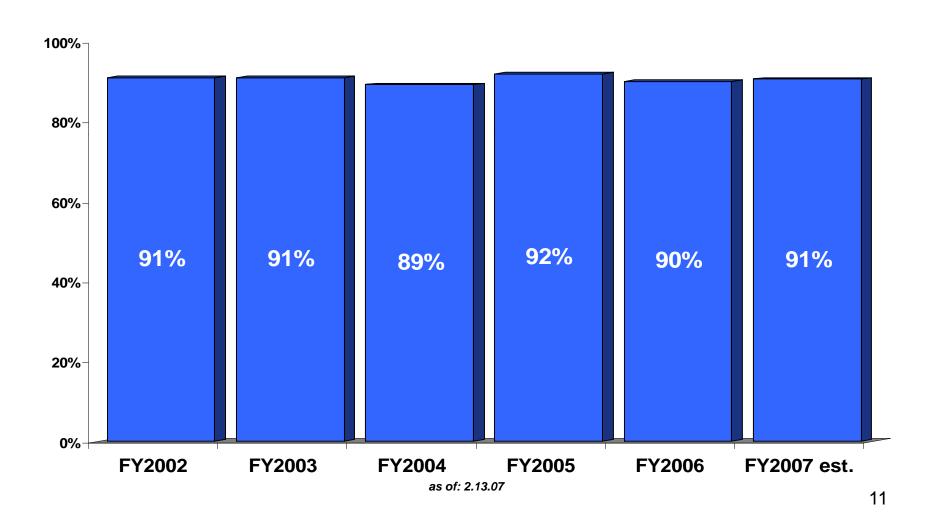


How much financial aid does UMASS provide to students from University funds?

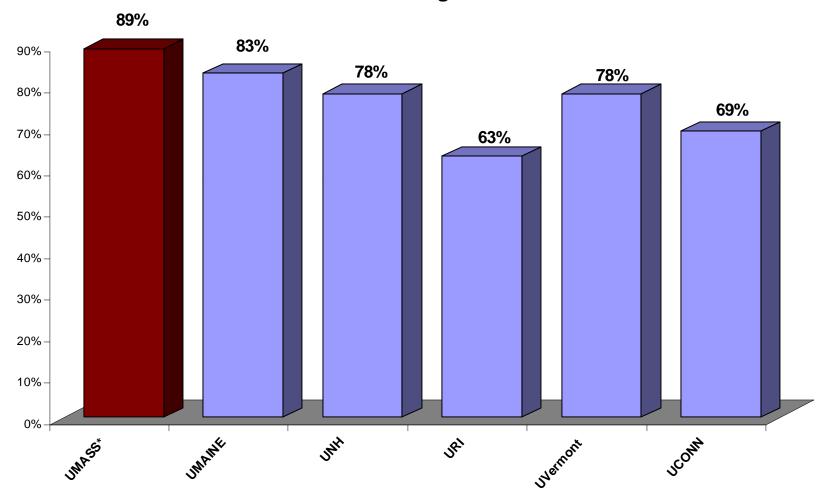


On average, how much financial need is UMASS able to meet?

Average Percentage Student Need Met In-State Undergraduate Students FY2002 to 2007(est.)

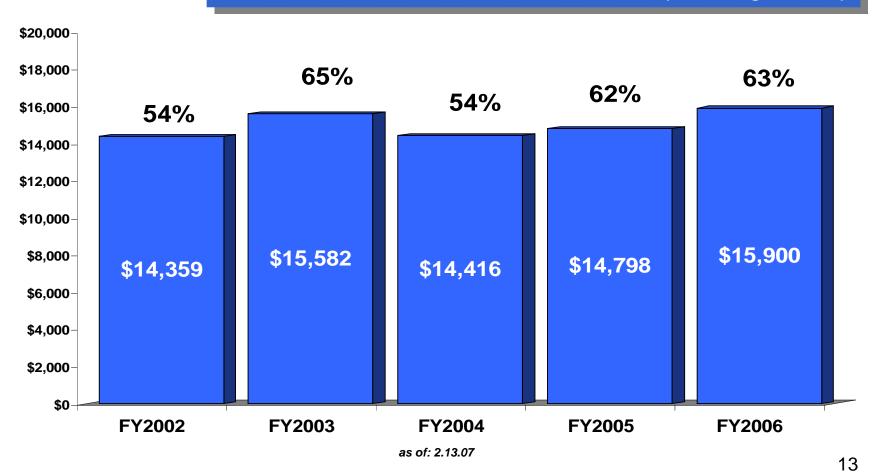


FY 2007 Percent of Need Met - All Undergraduates UMASS vs. New England Peers

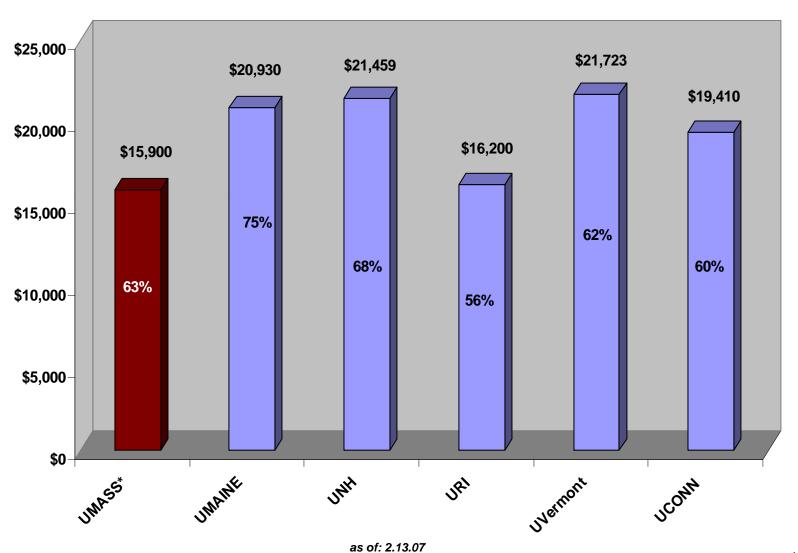


What percentage of UMASS students graduate with debt and how much debt do they have at graduation?

Average Percentage of Undergraduates Graduating with Debt & Average Debt @ Graduation (all undergraduates)



FY2006 Average Debt at Graduation and Percent of Students Graduating with Debt UMass vs. New England Peers



Observations:

- Profile of students in the financial aid system has not changed much in recent years
- Concerns over stagnation in state and federal grant programs and increasing reliance on debt
- UMASS has increased its commitment to need-based non-loan aid significantly
- Relative to regional peers and other institutions UMASS does better at meeting need and our debt levels compare favorably.
- Each of the campuses have outreach, counseling and information programs to assist and inform students and families about deadlines, opportunities and programs to finance their educations, increase retention and promote student success.
- There are campus-specific need-based & merit scholarship programs to assist low income and other targeted populations.
- Upgrades to PeopleSoft financial aid systems will allow for better data and coordination between student services and financial aid to assist in packaging and identification of at-risk students.
- Support for BHE Mass Grant Expansion Initiative would benefit low income and middle income students

BHE FY2008 Budget Proposal MASSGrant expansion

(one-year)

	(\$ in 000)		Variance		
	FY08	FY07R	\$	%	FY07
MASSGrant expansion	179,290	25,290	154,000	608.9%	25,290
(sub-account of Scholarship Reserve)					

\$79 million to restore MASSGrant award to students with EFC equal to or less than 3,850

• approximately 68,000 students at both public and private institutions

\$75 million to expand eligibility to students whose EFC is between 3,851 to 10,000 with awards ranging from \$1,750 to \$3,500

• additional 30,000 students